NATIONAL LEAGUE OF CITIES

CITIES REDUCING JAIL POPULATIONS

Dane County Criminal Justice Council Research and Innovation Team

Colleen Clark-Bernhardt Noemi Reyes

February 2019 Stakeholder Meeting



A CLOSER LOOK

3 YEARS OF DATA (2015 - 2017) 6,336 ARREST RECORDS

ADULTS

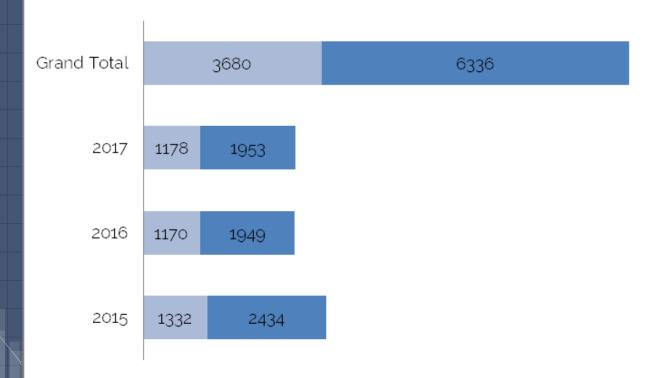
Arrest and Booking Level Data

Disorderly Conduct

Disorderly Conduct Arrests and Bookings 2015-2017





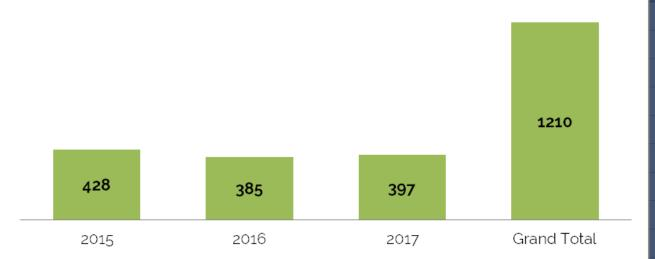


Single charge bookings

Disorderly Conduct Arrests Booked with a Single Disorderly Conduct Charge



Regardless of violations or enhancers. ***



‡ Analysis prepared by the Dane County Criminal Justice Council Research and Innovation Team in collaboration with Madison Police Department, Dane County Sheriff's Office, City of Madison, and National League of Cities.

^{*} Probation and Parole Violations are listed as separate charges and are therefore excluded .

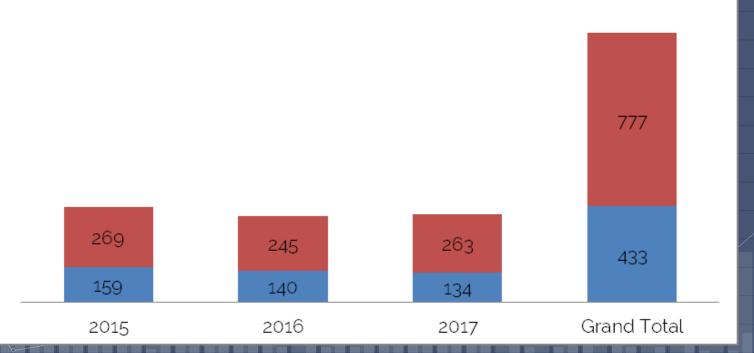
[»] The enchancers are limited to: Domestic (3 types), Habitual, and Weapons

Single Charge Bookings (1,210)



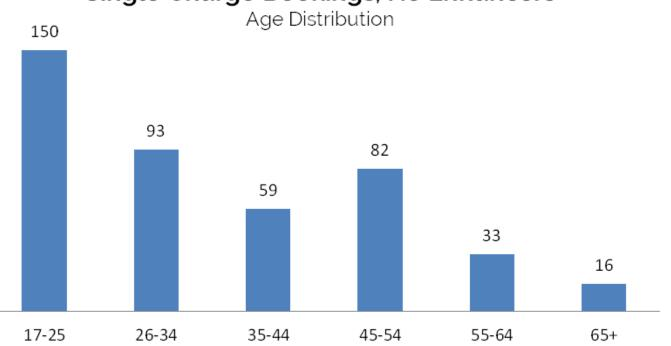
Comparison of Enhanced, Non-Enhanced Charges







Single Charge Bookings, No Enhancers

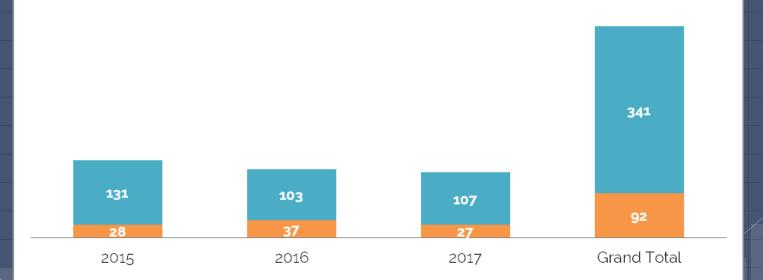


Single Charge Bookings

No Enhancers, Male/Female Comparison



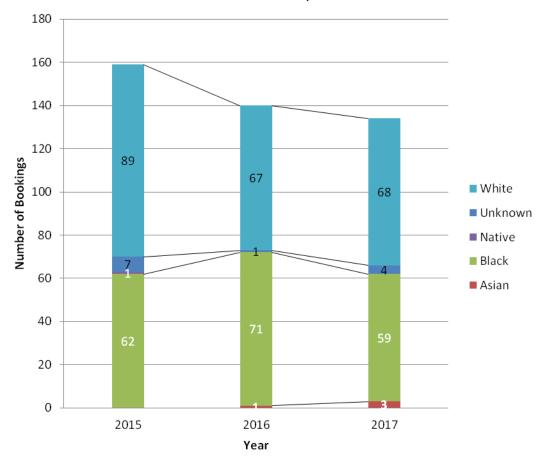




Single Charge Bookings



No Enhancers by Race



More than one charge at booking

Disorderly Conduct Bookings with Probation or Parole Violations



Regardless of Enhancers and Number of Charges

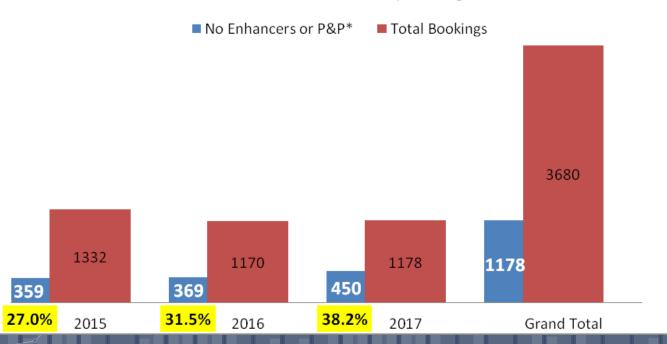




Disorderly Conduct Bookings

No Enhancers, Probation or Parole Holds

Includes Records with Multiple Charges

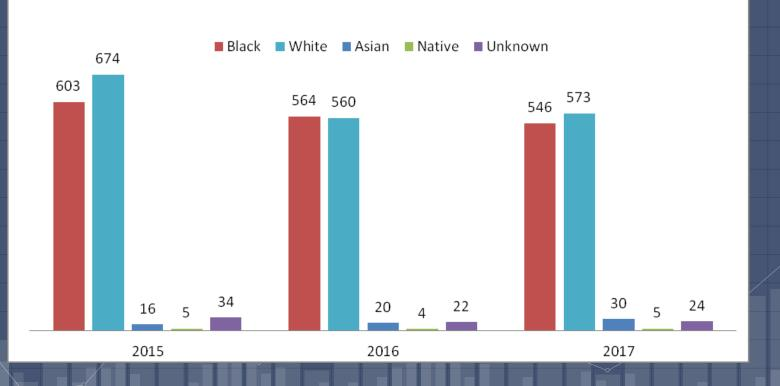


A Summary of All Bookings

All Booked by Race



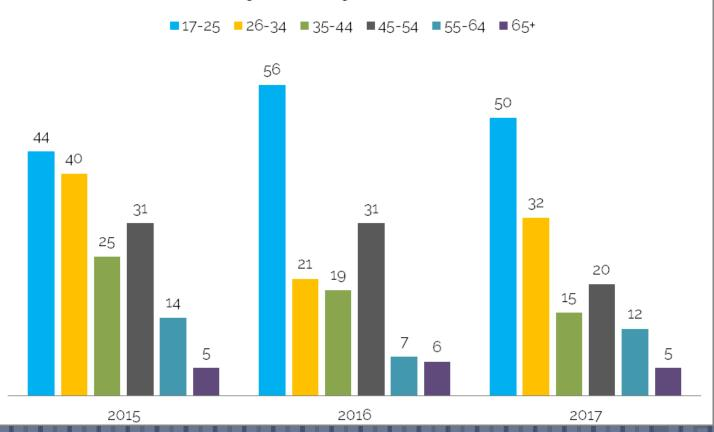
Regardless of number of charges, violations, or enhancers.



All Booked by Age Category

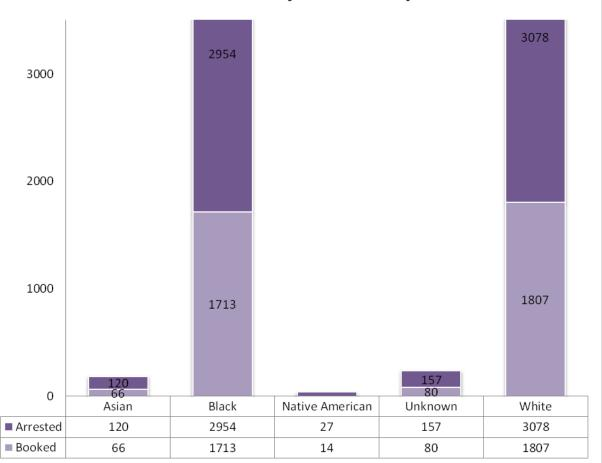


Single DC Charge, No Enhancers



Disorderly Conduct Arrests and Bookings 2015-2017 by Race Group





Where can we make changes?



Potential Opportunities

17-25 Single Charge Arrests